
Treasurer's Report

September 2023



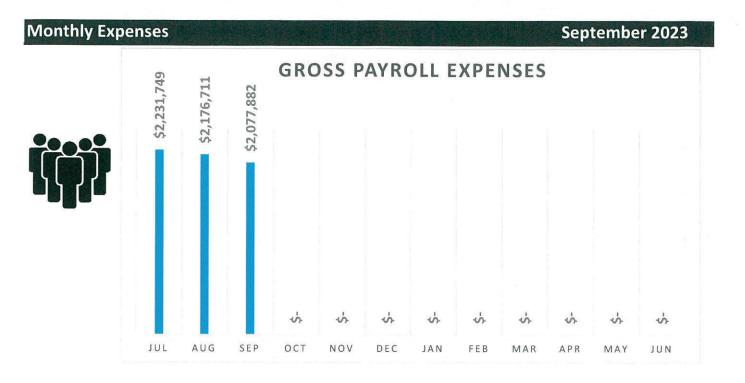


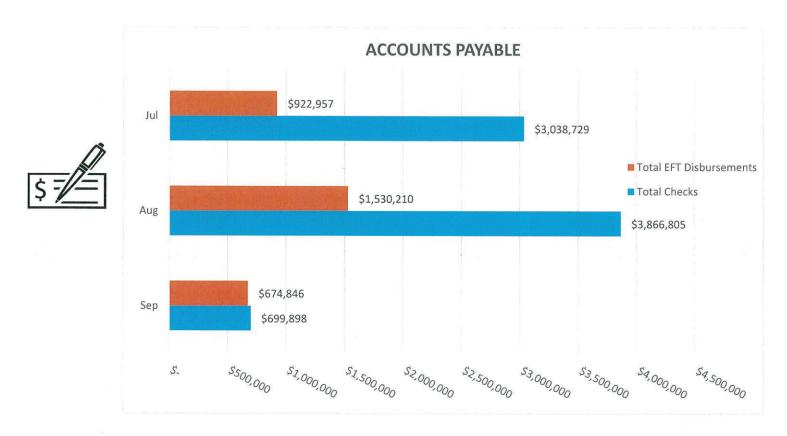


IN THIS REPORT

Expenses	
YTD Expenses	
Investments	
Debt Service	
Appendix A	

INCLINE VILLAGE GENERAL IMPROVEMENT DISTRICT





Total September Gross Payroll Expenses
Total September AP Checks
Total September AP EFT Disbursements
Total September Payroll and Accounts Payable
See Appendix A for Detail

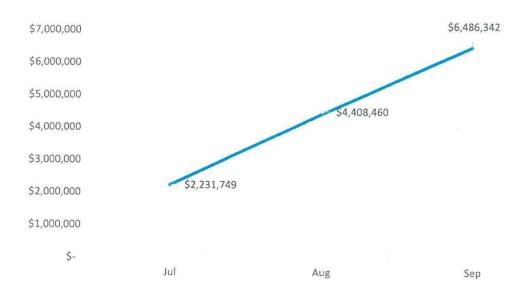
\$ 2,077,882
699,898
674,846
\$ 3,452,626

Year-to-Date Expenses Through

September 2023

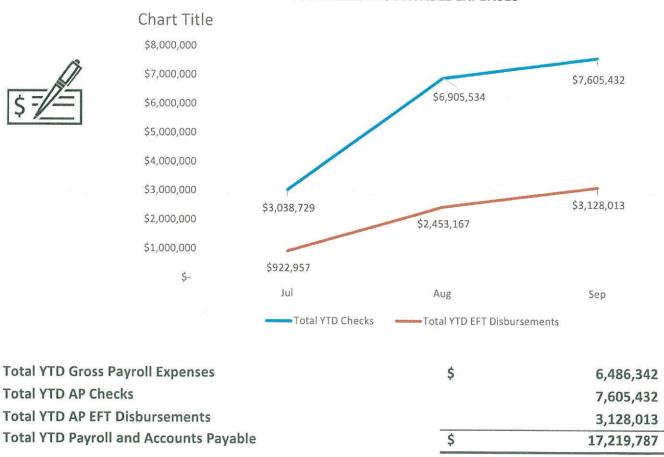
YTD GROSS PAYROLL EXPENSES





YTD ACCOUNTS PAYABLE EXPENSES

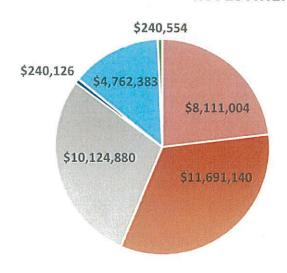




Investments September 2023

INVESTMENTS





- 1 Wells Fargo Money Market Mutual Funds \$8,111,004
- 2 Wells Fargo Bonds \$11,691,140
- 3 State of NV Local Gov't.Investment Pool IVGID \$10,124,880
- 4 State of NV Local Gov't.
 Investment Pool EPA \$240,126
- 5 State of NV Local Gov't.Investment Pool PW \$4,762,383
- 6 State of NV Local Gov't.
 Investment Pool TRPA \$240,554

Total Market Value of Investments:

Total Monthly Change in Value of Investments:

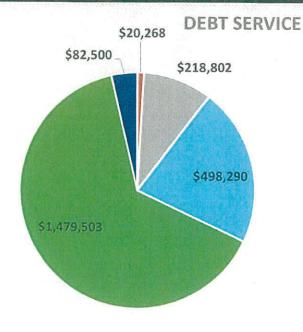
\$ 35,170,087
\$ 112.365

Wells Fargo Bank, NA		Balance		
Operating Checking	\$	14,015,094	\$	-
Portion owed to Vets Club	F 7	1,762	\$	21
Portion owed to TWSA		167,400	\$	-
Total Wells Fargo Operating Account		14,184,256	\$	-
Flexible Spending Account		1,143	\$	-
Payroll Account (this is a sweep account)		-	\$	-
St. Mary's Health Reimbursement Account		3,933	\$	5 0
Totals	\$	14,189,332	\$	-

Total Earnings and Change in Market Value:	\$ 112,365
Total Monthly Interest	
Total Monthly Change in Value and Interest	\$ 112,365

Debt Service September 2023





- Capital Equipment Installment Purchase Agreement - PNC Equipment Finance, LLC (Golf Carts) \$20,268
- State of NV Revolving Funds (Drinking Water) - IVGID-1 \$218,802
- State of NV State Water Pollution Revolving Fund (Water Pollution) -CS32-0404 \$498,290
- State of NV State Water Pollution Revolving Fund (Drinking Water) -DW1201 \$1,479,503
- State of NV Clean Water State Revolving Fund Loan Contracts CW2303 and CW2304 (Effluent Pipeline) \$82,500

Debt Service	Maturity Date	Outstanding Debt	1	Monthly nterest expense	Next Debt Svc. Payment Date	P	ext Debt Svc. ayment
Capital Equipment - Installment Purchase Agreement - PNC Equipment Finance, LLC (Golf Carts) \$20,268	6/30/2024	\$ 20,268	\$	156	11/1/2023	\$	2,533
State of NV - Revolving Funds (Drinking Water) - IVGID-1 \$218,802	7/1/2025	\$ 218,802	\$	562	1/1/2024	\$	56,824
State of NV - State Water Pollution Revolving Fund (Water Pollution) - CS32-0404 \$498,290	1/1/2026	\$ 498,290	\$	1,132	1/1/2024	\$	103,768
State of NV - State Water Pollution Revolving Fund (Drinking Water) -DW1201 \$1,479,503	1/1/2032	\$ 1,479,503	\$	2,947	1/1/2024	\$	96,686
State of NV - Clean Water State Revolving Fund Loan Contracts CW2303 and CW2304 (Effluent Pipeline) \$82,500	2/9/2053	\$ 82,500		TBD	TBD		TBD
TOTALS		\$ 2,299,363				-	VIII WA

APPENDIX A

CHECK NUMBER	CHECK DATE	СНЕСК ТҮРЕ	VENDOR NAME		AMOUNT
7935	09/21/2023	EFT	Action Industrial Supply Company	\$	139.45
7871	09/14/2023	EFT	Aetna Behavioral Health, LLC	15	122.20
7960	09/28/2023	EFT	Aetna Behavioral Health, LLC		244.40
7872	09/14/2023	EFT	Airgas Inc		676.79
7936	09/21/2023	EFT	Airgas National Carbonation		407.81
7961	09/28/2023	EFT	Airgas National Carbonation		695.90
7937	09/21/2023	EFT	Alhambra		53.94
7873	09/14/2023	EFT	Alpine Smith, Inc		2,008.16
7874	09/14/2023	EFT	ALSCO		1,848.85
7938	09/21/2023	EFT	ALSCO		226.42
7962	09/28/2023	EFT	ALSCO		1,071.76
7875	09/14/2023	EFT	Alta Vista Janitorial		9,880.00
7963	09/28/2023	EFT	ATCO International		1,035.00
7939	09/21/2023	EFT	Backflow Technologies LLC		2,046.06
7964	09/28/2023	EFT	Backflow Technologies LLC		2,152.48
7876	09/14/2023	EFT	BAVS SM-LLC		2,518.00
7877	09/14/2023	EFT	Bently Family Limited Partnership		1,944.03
7940	09/21/2023	EFT	Bently Family Limited Partnership		974.34
7878	09/14/2023	EFT	Bertholf Transportation LLC		2,132.99
7918	09/18/2023	EFT	Bertholf Transportation LLC		6,095.16
7965	09/28/2023	EFT	Building Control Services, Inc.		2,692.48
7880	09/14/2023	EFT	Burdick Ex Co, Inc.		386,885.72
7932	09/19/2023	EFT	Burdick Ex Co, Inc.		18,348.84
7966	09/28/2023	EFT	Capital Beverage, Inc.		27.07
7881	09/14/2023	EFT	Cashman Equipment Company		6,669.02
7882	09/14/2023	EFT	CC Cleaning Service, LLC		12,400.00
7941	09/21/2023	EFT	CC Media/Creative Concepts Media, Inc.		5,323.91
7883	09/14/2023	EFT	Codale Electric Supply		337.50
7942	09/21/2023	EFT	Codale Electric Supply		94.92
7919	09/18/2023	EFT	Construction Materials Engineers, INC		285.00
7884	09/14/2023	EFT	Cozzini Bros. Inc		160.50
7943	09/21/2023	EFT	Cozzini Bros. Inc		75.00
7885	09/14/2023	EFT	DataPrint Services, LLC		2,157.52
7967	09/28/2023	EFT	DataPrint Services, LLC		1,878.71
7968	09/28/2023	EFT	Dell Marketing LP C/O Dell USA L.P.		8,623.30
7886	09/14/2023	EFT	Doppelmayr USA, Inc.		1,411.50
7887	09/14/2023	EFT	Dunseath Key Co, Inc.		732.48
7969	09/28/2023	EFT	Dunseath Key Co, Inc.		599.99
7944	09/21/2023	EFT	Enerspect Medical Solutions, LLC		1,587.01
7888	09/14/2023	EFT	Environmental Resource Associates		461.60
7945	09/21/2023	EFT	EXL Media		1,061.82
7889	09/14/2023	EFT	Fall Line Corp		121.54
7970	09/28/2023	EFT	Farmer Bros. Co		588.55
7920	09/18/2023	EFT	Fastenal Company		149.90
7971	09/28/2023	EFT	Fastenal Company		738.81
7951	09/21/2023	EFT	Fire Protection Service Corp		40.00
7890	09/14/2023	EFT	First Choice Services		438.60
7946	09/21/2023	EFT	First Choice Services		76.90
7972	09/28/2023	EFT	First Choice Services		80.90
7891	09/14/2023	EFT	Fitguard, Inc.		3,378.60
7947	09/21/2023	EFT	Full Circle Compost, LLC		200.00
7982	09/28/2023	EFT	GCP WW Holdco LLC		987.84

CHECK NUMBER	CHECK DATE	CHECK TYPE	VENDOR NAME	AMOUNT
7921	09/18/2023	EFT	Great Basin Entry Inc	950.00
7922	09/18/2023	EFT	Gwynne Cunningham	64.85
7933	09/19/2023	EFT	Harvey Johnson	372.40
7923	09/18/2023	EFT	HDR Engineering, Inc.	2,129.38
7892	09/14/2023	EFT	Incline Village Chevron Auto Care & Tire Center	78.04
7948	09/21/2023	EFT	Incline Village Chevron Auto Care & Tire Center	45.41
7934	09/19/2023	EFT	Infinisource, Inc.DBA ISolved Benefit Services	522.75
7924	09/18/2023	EFT	Jacobs Engineering Group Inc	12,230.70
7925	09/18/2023	EFT	James Knight	23.54
7973	09/28/2023	EFT	Johnson Controls	352.36
7893	09/14/2023	EFT	KATHLEEN SHOTWELL	123.14
7894	09/14/2023	EFT	KPS3 Marketing, Inc	3,500.00
7926	09/18/2023	EFT	L&C Cook Specialty Foods, Inc.	3,292.01
7949	09/21/2023	EFT	Linde Gas & Equipment Inc.	284.48
7927	09/18/2023	EFT	Marcus G Faust, PC	11,174.00
7895	09/14/2023	EFT	Matheson Tri-Gas, Inc	82.05
7896	09/14/2023	EFT	Moss Adams LLP	40,067.50
7950	09/21/2023	EFT	Moss Adams LLP	14,480.00
7897	09/14/2023	EFT	MR Copy Inc	1,136.43
7952	09/21/2023	EFT	MR Copy Inc	55.00
7898	09/14/2023	EFT	New West Distributing, Inc.	4,742.20
7899	09/14/2023	EFT	Pacific States Communications of Nevada, Inc.	1,721.84
7900	09/14/2023	EFT	Parkson Corp	2,394.17
7974	09/28/2023	EFT	Produce Plus	3,922.45
7901	09/14/2023	EFT	Quadient Leasing USA, Inc	69.15
7928	09/18/2023	EFT	Raley's	2,442.10
7902	09/14/2023	EFT	Reno Cycles & Gear	468.77
7975	09/28/2023	EFT	Reno Cycles & Gear	827.16
7903	09/14/2023	EFT	Sierra Electronics	1,592.00
7953	09/21/2023	EFT	Silver State International	129.90
7904	09/14/2023	EFT	Solenis LLC	11,266.80
7976	09/28/2023	EFT	Solenis LLC	5,633.40
7905	09/14/2023	EFT	Specialized Elevator Services Holdings LLC	2,643.04
7954	09/21/2023	EFT	Specialized Elevator Services Holdings LLC	5,025.00
7906	09/14/2023	EFT	Sterling Valley Systems Dba:Inntopia	3,680.66
7907	09/14/2023	EFT	Stotz Equipment	148.45
7908	09/14/2023	EFT	Swift Communications of California, Inc	777.00
7909	09/14/2023	EFT	Swire Coca Cola USA	227.79
7910	09/14/2023	EFT	Tahoe Supply Company LLC	168.17
7955	09/21/2023	EFT	Tahoe Supply Company LLC	88.16
7977	09/28/2023	EFT	Tahoe Supply Company LLC	5,302.46
7956	09/21/2023	EFT	Teamworks Apparel and Promotional Products	635.00
7911	09/14/2023	EFT	TechnoAlpin USA, Inc	2,530.00
7929	09/18/2023	EFT	Tessenderlo Kerley, Inc.	2,711.00
7930	09/18/2023	EFT	Thomas Petroleum, LLC	13,624.27
7912	09/14/2023	EFT	Thompson Garage Doors	365.00
7978	09/28/2023	EFT	Thunderbird Communications	300.00
7913	09/14/2023	EFT	ULINE, Inc	594.40
7914	09/14/2023	EFT	United Rentals (North America, Inc.)	740.63
7931	09/18/2023	EFT	United Rentals (North America, Inc.)	1,067.98
7979	09/28/2023	EFT	United Rentals (North America, Inc.)	5,669.08
7915	09/14/2023	EFT	United Site Services	790.29

CHECK NUMBER	CHECK DATE	СНЕСК ТҮРЕ	VENDOR NAME	AMOUNT
7957	09/21/2023	EFT	United Site Services	1,034.00
7916	09/14/2023	EFT	VEGA Americas, Inc	1,123.27
7958	09/21/2023	EFT	WageWorks, INC	559.67
7980	09/28/2023	EFT	WageWorks, INC	1,231.21
7917	09/14/2023	EFT	Western Environmental Laboratory	53.80
7959	09/21/2023	EFT	Western Environmental Laboratory	1,552.30
7981	09/28/2023	EFT	Western Environmental Laboratory	1,139.90
781382	09/14/2023	PRINTED	A-#1 Chemical, Inc	4,623.00
781383	09/14/2023	PRINTED	Absolute Sealing & Striping	2,180.00
781460	09/21/2023	PRINTED	Absolute Sealing & Striping	3,930.00
781501	09/28/2023	PRINTED	Absolute Sealing & Striping	7,383.00
781502	09/28/2023	PRINTED	Air Products and Chemicals, Inc	6,883.77
781461	09/21/2023	PRINTED	Aramark	215.73
781384	09/14/2023	PRINTED	AT&T	200.62
781503	09/28/2023	PRINTED	AT&T	343.78
781385	09/14/2023	PRINTED	Austin Pask	183.53
781386	09/14/2023	PRINTED	Awardzone,LLC	229.70
781504	09/28/2023	PRINTED	B & L Backflow Testing Specialist LLC	1,195.00
781505	09/28/2023	PRINTED	Babolat VS North America	162.42
781387	09/14/2023	PRINTED	Badger Meter, Inc.	133.53
781462	09/21/2023	PRINTED	BBK-Best Best & Krieger LLP	24,299.18
781498	09/27/2023	PRINTED	BBK-Best Best & Krieger LLP	442.00
781463	09/21/2023	PRINTED	Bob Hall and Associates	10,500.00
781440	09/18/2023	PRINTED	Brycon Corporation	123,686.28
781464	09/21/2023	PRINTED	CA State Disbursement Unit	319.38
781441	09/18/2023	PRINTED	Charter Communications Holdings,LLC	930.98
781388	09/14/2023	PRINTED	Cinderlite Trucking Corp	249.94
781389	09/14/2023	PRINTED	Clean Earth Environmental Solutions, Inc	4,420.68
781442	09/18/2023	PRINTED	Cleveland Golf/SRIXON	2,375.52
781506	09/28/2023	PRINTED	Cleveland Golf/SRIXON	570.00
781390	09/14/2023	PRINTED	Club Car, LLC	389.27
781465	09/21/2023	PRINTED	Club Car, LLC	83.65
781507	09/28/2023	PRINTED	Club Car, LLC	87.65
781443	09/18/2023	PRINTED	Color Crafters	28,675.00
781391	09/14/2023	PRINTED	Creative Coverings	1,265.00
781466	09/21/2023	PRINTED	Cruz Construction Co., Inc.	1,950.00
781392	09/14/2023	PRINTED	Darren Howard	75.00
781393	09/14/2023	PRINTED	Data West, A Div of Harris Systems USA	647.20
781394	09/14/2023	PRINTED	DirecTV, Inc.	400.42
781444	09/18/2023	PRINTED	DirecTV, Inc.	1,449.40
781508	09/28/2023	PRINTED	DirecTV, Inc.	159.43
781467	09/21/2023	PRINTED	Ecolab Pest Elimination	128.53
781509	09/28/2023	PRINTED	Ecolab Pest Elimination	128.53
781510	09/28/2023	PRINTED	Ecolab Pest Elimination	128.53
781511	09/28/2023	PRINTED	Ecolab Pest Elimination	955.32
781499 781395	09/27/2023 09/14/2023	PRINTED	Erickson, Thorpe & Swainston, LTD	7,200.00
781395 781468	09/14/2023	PRINTED	ETMS	2,594.32
781468 781512	09/28/2023	PRINTED	Ewing Irrigation Products	1,704.23
781445	09/18/2023	PRINTED PRINTED	Ewing Irrigation Products	1,863.77
781396	09/14/2023		Exline & Company Inc F.W. Carson Co.	754.68
107330	03/14/2023	PRINTED	1.44. Calsuli CQ.	1,858.05

CHECK NUMBER	CHECK DATE	CHECK TYPE	VENDOR NAME	AMOUNT
781397	09/14/2023	PRINTED	Flyers Energy LLC	2,958.15
781513	09/28/2023	PRINTED	Flyers Energy LLC	3,416.06
781398	09/14/2023	PRINTED	Gierlich-Mitchell, INC	4,307.30
781531	09/28/2023	PRINTED	GoodLove, LLC	1,150.00
781399	09/14/2023	PRINTED	Grainger, Inc.	422.77
781469	09/21/2023	PRINTED	Grainger, Inc.	2,330.28
781514	09/28/2023	PRINTED	Grainger, Inc.	1,805.41
781470	09/21/2023	PRINTED	GrassRoots Turf Supply LLC	2,655.19
781400	09/14/2023	PRINTED	Hach Co.	400.00
781515	09/28/2023	PRINTED	High Sierra Gardens, Inc.	51.99
781401	09/14/2023	PRINTED	High Sierra Patrol, Inc.	2,472.86
781516	09/28/2023	PRINTED	High Sierra Patrol, Inc.	2,472.86
781402	09/14/2023	PRINTED	Hunt & Sons Inc.	232.90
781403	09/14/2023	PRINTED	Innova Champion Discs	778.17
781446	09/18/2023	PRINTED	Jackson & Karen Barney	0.73
781517	09/28/2023	PRINTED	James Pedersen	134.00
781404	09/14/2023	PRINTED	Jeffery L. Dodge	560.00
781471	09/21/2023	PRINTED	Jennifer Maare	41.90
781518	09/28/2023	PRINTED	Jon Tekulve	134.00
781405	09/14/2023	PRINTED	Kassbohrer All Terrain Vehicles, Inc.	5,115.29
781472	09/21/2023	PRINTED	Kassbohrer All Terrain Vehicles, Inc.	2,758.84
781473	09/21/2023	PRINTED	Ken Reese	91.97
781500	09/27/2023	PRINTED	Ken Reese	103.60
781447	09/18/2023	PRINTED	Kristopher Lance	1,320.00
781519	09/28/2023	PRINTED	Landía INC	1,340.10
781406	09/14/2023	PRINTED	Lee Joseph, Inc.	440.00
781474	09/21/2023	PRINTED	Lee Joseph, Inc.	5,736.52
781520	09/28/2023	PRINTED	Lee Joseph, Inc.	6,096.12
781521	09/28/2023	PRINTED	Liberated Brands, LLC DBA Volcom LLC	1,230.08
781407	09/14/2023	PRINTED	Loomis Holding US, Inc DBA Loomis Armored US, Inc	1,230.08
781408	09/14/2023	PRINTED	Mark Helleckson	35.37
781475	09/21/2023	PRINTED	Michael Hohl Motor Company	111.74
781476	09/21/2023	PRINTED	Michael's Suzuki & Yamaha/Reno	13,821.34
781409	09/14/2023	PRINTED	MidwestMotor Supply Co, DBA Kimball Midwest	302.69
781477	09/21/2023	PRINTED	Mountain Hardware and Sports Incline Village, INC	
781410	09/14/2023	PRINTED	Mountain View Electric, LLC	4,828.83 787.69
781411	09/14/2023	PRINTED	Napa Sierra Nevada , Inc	
781448	09/18/2023	PRINTED	National Sports Apparel	1,628.64 240.00
781522	09/28/2023	PRINTED	National Sports Apparel	716.00
781478	09/21/2023	PRINTED	NCGA	
781449	09/18/2023	PRINTED	Nevada Barricade & Sign Co., Inc.	2,939.00
781479	09/21/2023	PRINTED	Nevada Power Products	18,250.00
781523	09/28/2023	PRINTED	Nevada Water Resources Association	126.50
781412	09/14/2023	PRINTED	Nutrien AG Solutions INC	670.00
781450	09/18/2023	PRINTED	Nutrien AG Solutions INC	222.50
781480	09/21/2023	PRINTED	Nutrien AG Solutions INC	1,747.75
781481	09/21/2023	PRINTED	NV Energy	3,416.00
781414	09/14/2023	PRINTED	Office Depot	150,463.97
781524	09/28/2023	PRINTED	Office Depot	130.61
781415	09/14/2023	PRINTED		150.30
781413	09/21/2023		Olin Finance Company LLC	13,877.01
781413	09/21/2023	PRINTED	Operating Eng Local Union #3 (DUES)	1,700.00
101413	03/ 14/ 4023	PRINTED	O'Reilly Automotive Stores, Inc	115.13

CHECK NUMBER	CHECK DATE	CHECK TYPE	VENDOR NAME	AMOUNT
781482	09/21/2023	PRINTED	O'Reilly Automotive Stores, Inc	27.85
781525	09/28/2023	PRINTED	Pacific Water Resources	6,110.92
781484	09/21/2023	PRINTED	Pape Machinery	359.22
781451	09/18/2023	PRINTED	Petty Cash - Admin	1,350.00
781452	09/18/2023	PRINTED	Rainbow Printing & Office Supplies, Inc.	79.99
781485	09/21/2023	PRINTED	Rainbow Printing & Office Supplies, Inc.	173.51
781526	09/28/2023	PRINTED	Rainbow Printing & Office Supplies, Inc.	734.87
781486	09/21/2023	PRINTED	Reno Dísposal/Dba:Waste Management of Nevada	1,397.22
781487	09/21/2023	PRINTED	Reno Rendering Company	900.00
781488	09/21/2023	PRINTED	Reno-Tahoe Airport Authority	101.00
781416	09/14/2023	PRINTED	Robert Olsen	110.00
781417	09/14/2023	PRINTED	Roessel Heidi	48.73
781418	09/14/2023	PRINTED	Ropeway Solution Services LLC	456.00
781453	09/18/2023	PRINTED	Safehold Special Risk, INC	10,000.00
781419	09/14/2023	PRINTED	Schaeffer Mfg. Co.	1,509.60
781489	09/21/2023	PRINTED	Schaeffer Mfg. Co.	4,248.80
781490	09/21/2023	PRINTED	Scott & Russell Corridan	1,856.60
781527	09/28/2023	PRINTED	Seaborn Canvas	685.75
781420	09/14/2023	PRINTED	Shred-IT USA	35.00
781421	09/14/2023	PRINTED	Shred-IT USA	84.72
781422	09/14/2023	PRINTED	Sierra Filtration Products Inc	805.20
781528	09/28/2023	PRINTED	Sierra Gold Seafood, Inc.	1,704.70
781423	09/14/2023	PRINTED	Sierra Mountain Pipe & Supply	972.55
781529	09/28/2023	PRINTED	Slerra Pacific Turf Supply, Inc.	2,617.38
781424	09/14/2023	PRINTED	Simplot Partners	950.00
781491	09/21/2023	PRINTED	Simplot Partners	1,845.00
781425	09/14/2023	PRINTED	Smith & LoveLess, Inc	1,081.81
781492	09/21/2023	PRINTED	Snap-on Industrial	49.59
781426	09/14/2023	PRINTED	Snow Economics, Inc.	2,830.56
781427	09/14/2023	PRINTED	Snow Machines, Inc (SMI)	4,504.57
781493	09/21/2023	PRINTED	State Coll & Disb Unit-SCADU	1,131.12
781530	09/28/2023	PRINTED	Summit Refrigeration, Inc.	190.00
781428	09/14/2023	PRINTED	Sunshine Reporting and Litigation Services, LLC	1,472.45
781455	09/18/2023	PRINTED	Sunshine Reporting and Litigation Services,LLC	981.60
781454	09/18/2023	PRINTED	Sunshine Reporting Services, Inc.	2,816.00
781456	09/18/2023	PRINTED	Syneco Systems, Inc.	18,015.00
781457	09/18/2023	PRINTED	TeamSideline.com	620.00
781429	09/14/2023	PRINTED	Thorndal, Armstrong, Delk, Balkenbush, Eis	1,025.00
781430	09/14/2023	PRINTED	TRPA	4,120.00
781431	09/14/2023	PRINTED	Turf Star, Inc.	405.21
781494	09/21/2023	PRINTED	Turf Star, Inc.	13,376.07
781532	09/28/2023	PRINTED	Turf Star, Inc.	628.07
781432	09/14/2023	PRINTED	TYR Sport, Inc.	964.74
781458	09/18/2023	PRINTED	University of Nevada, Reno	2,000.00
781433	09/14/2023	PRINTED	USRelay Corp	999.00
781533	09/28/2023	PRINTED	USRelay Corp	999.00
781434	09/14/2023	PRINTED	Vermont Systems	27,243.22
781435	09/14/2023	PRINTED	W & T Graphix	429.75
781534	09/28/2023	PRINTED	W & T Graphix	150.00
781535	09/28/2023	PRINTED	Washoe County	200.00
781436	09/14/2023	PRINTED	Washoe County CSD	4,429.49
781495	09/21/2023	PRINTED	Waste Mgmt Lockwood (refuse)	3,165.58

CHECK NUMBER	CHECK DATE	CHECK TYPE	VENDOR NAME	AMOUNT
781496	09/21/2023	PRINTED	Waste Mgmt Lockwood (refuse)	52.34
781497	09/21/2023	PRINTED	Waste Mgmt Lockwood (refuse)	1,782.66
781437	09/14/2023	PRINTED	Western Nevada Supply	14,529.56
781536	09/28/2023	PRINTED	Western Nevada Supply	5,969.40
781438	09/14/2023	PRINTED	William Robbins	160.00
781459	09/18/2023	PRINTED	William Robbins	40.00
781439	09/14/2023	PRINTED	Wire Rope Service, Inc.	5,141.56
11820957	09/28/2023	MANUAL	AT&T (U-Verse)	138.55
11820938	09/18/2023	MANUAL	Breakthru Beverage NV Reno, LLC	1,725.59
11820939	09/18/2023	MANUAL	Breakthru Beverage NV Reno, LLC	(50.00)
11820956	09/06/2023	MANUAL	Breakthru Beverage NV Reno, LLC	1,061.00
11820937	09/02/2023	MANUAL	GPS Industries, LLC	800.00
11820942	09/26/2023	MANUAL	Reno Disposal/Dba:Waste Management of Nevada	527.18
11820945	09/25/2023	MANUAL	Southern Glazer's Wine & Spirits	2,561.27
11820947	09/25/2023	MANUAL	Southern Glazer's Wine & Spirits	1,327.45
11820949	09/25/2023	MANUAL	Southern Glazer's Wine & Spirits	1,352.38
11820950	09/25/2023	MANUAL	Southern Glazer's Wine & Spirits	110.00
11820951	09/25/2023	MANUAL	Southern Glazer's Wine & Spirits	1,827.04
11820952	09/25/2023	MANUAL	Southern Glazer's Wine & Spirits	499.45
11820953	09/25/2023	MANUAL	Southern Glazer's Wine & Spirits	3,352.12
11820943	09/26/2023	MANUAL	Sysco Food Services of Sacramento	668.82
11820944	09/25/2023	MANUAL	Sysco Food Services of Sacramento	1,178.12
11820954	09/27/2023	MANUAL	US Faodservice, Inc.	3,752.05
11820955	09/27/2023	MANUAL	US Foodservice, Inc.	1,226.63
11820940	09/25/2023	MANUAL	Utility Telecom Group, LLC	1,135.49
11820941	09/25/2023	MANUAL	Utility Telecom Group, LLC	1,076.08
				\$ 1,374,743.83
			Total EFT	\$ 674,845.78
			Total Printed	675,628.83
			Total Manual	 24,269.22
			Total	\$ 1,374,743.83

Item F.1.