Supplemental slides

# **2023 Beach Operations**



# **2023 Beach Season Highlights - Operations**

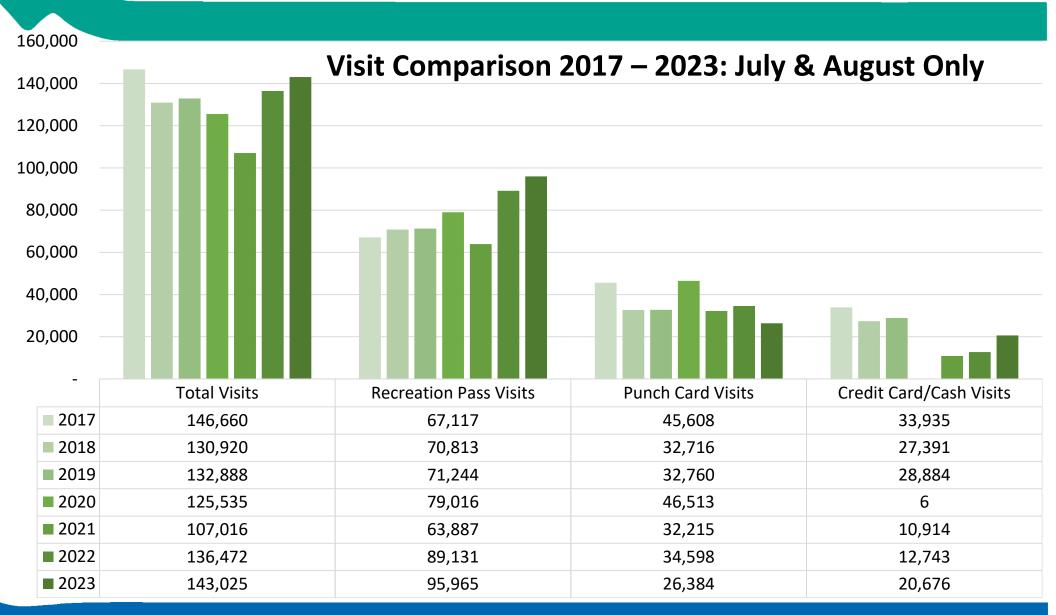
- Continuing with limited beach access methods: IVGID Recreation Pass, Punch Cards, and guest with pass holder present, paying with a credit card
- Beach gate operating days (minimal closures) open April 15 April 30 weekends only due to staffing and weather. Open full time beginning May 1 through Oct 15.
- Extended weekend & holiday preferred parking at Incline & Burnt Cedar beaches for IVGID Recreation pass holders
- F&B Concessions done in-house
- Addition of a \$15 one-way ramp use fee
- Implementation of round-trip ramp use retrieval cards
- Returning staff rate was 41%



# **2023 Beach Season Highlights – Operations (Continued)**

- Wednesday & Friday Music on the Beach, provided by Incline Spirits, continues to be a locals favorite
- Lifeguard & Beach Host staffing challenges continue
- Boat launching services at Ski Beach were uninterrupted; continuing into fall/winter
- Increased focus on preservation of Incline & Third creeks
- More incident report training and overall usage of said reports
- Seamless communication between Beaches, Parks, and Rec Center staff
- Ambassadors scheduled during entirety of Beach Host hours
- Technology: Year-round launching via Calendly, AlertMedia app for ambassadors, cell phone usage for ambassadors year-round and leads seasonally







#### Ski Beach Visits by Year

■ Youth Other\*

Adult Other\*

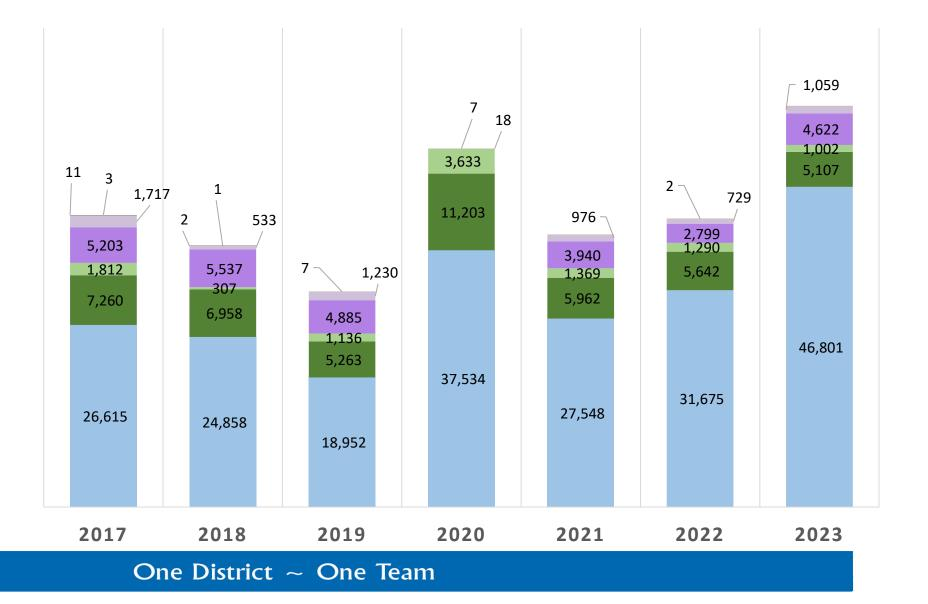
Youth Credit/Cash

Adult Credit/Cash

Youth Punch Card

Adult Punch Card

IVGID Recreation Pass





### **Incline Beach Visits by Year**

29 \_ 8 6,862 7 1 1,927 1,438 25 16,610 2 <sup>2</sup>  $^{-}$  12  $^{-}$ 3 4,874 6,487 6,019 4,530 9 3,445 5 17 3,265 7,912 2,441 7,503 20,641 23,477 7,892 23,119 10,481 10,765 23,095 2,646 3,733 3,863 12,604 15,201 14,479 74,496 71,783 66,659 64,086 61,580 54,366 52,443 2017 2018 2019 2020 2021 2022 2023 One District ~ One Team

■ Youth Other\*

Adult Other\*

Youth Credit/Cash

Adult Credit/Cash

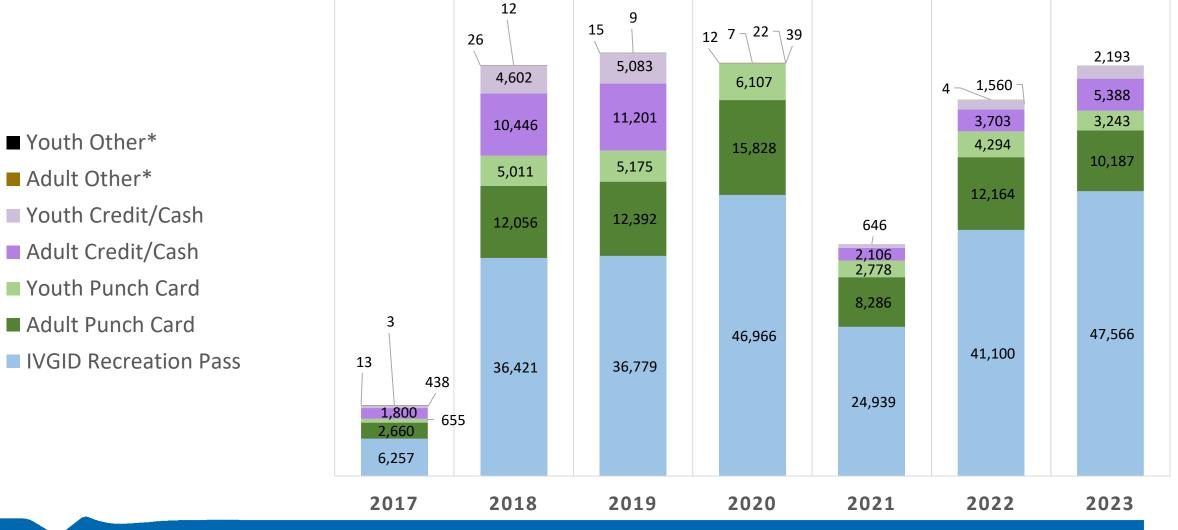
Youth Punch Card

Adult Punch Card

IVGID Recreation Pass



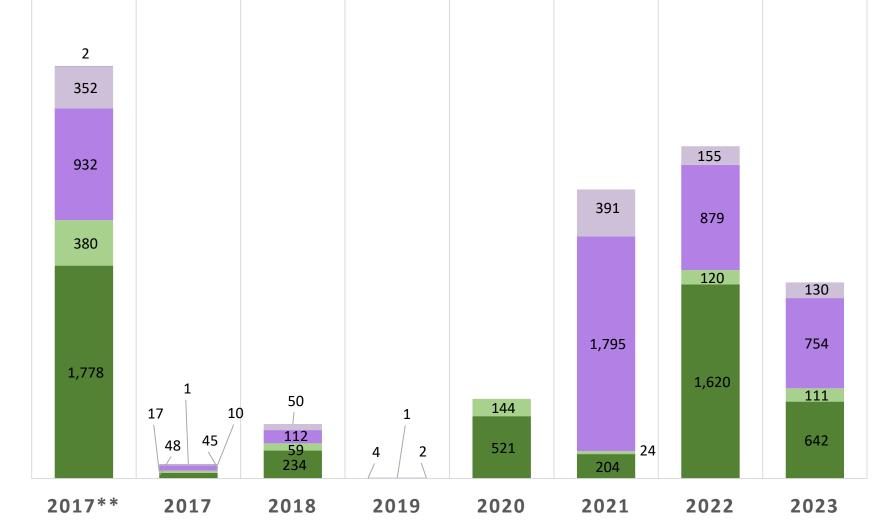
#### **Burnt Cedar Beach Visits by Year**





#### **Recreation Center Visits and "Beach" by Year**

Group Picnic Tallies, 4<sup>th</sup> of July Station, any other transactions at the Rec Center



One District ~ One Team

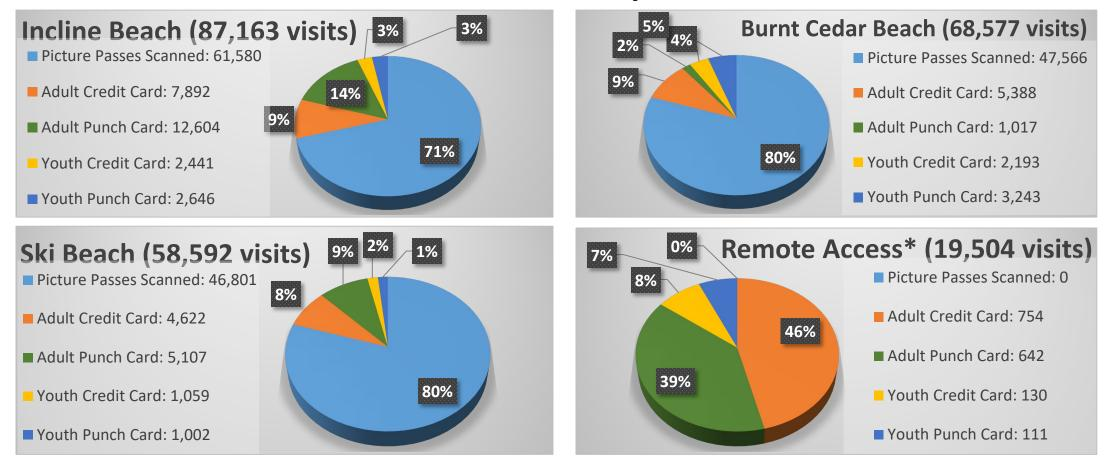
Adult Other\*
Youth Credit/Cash
Adult Credit/Cash

Youth Punch Card

Adult Punch Card

\*\*"Beach" location.10,033 Pass holder scans

#### **2023 Beach Visits by Location**



\*Aspen Grove July 4<sup>th</sup> Remote Station, Group Picnic Reservation Tallies Paid at the Rec Center

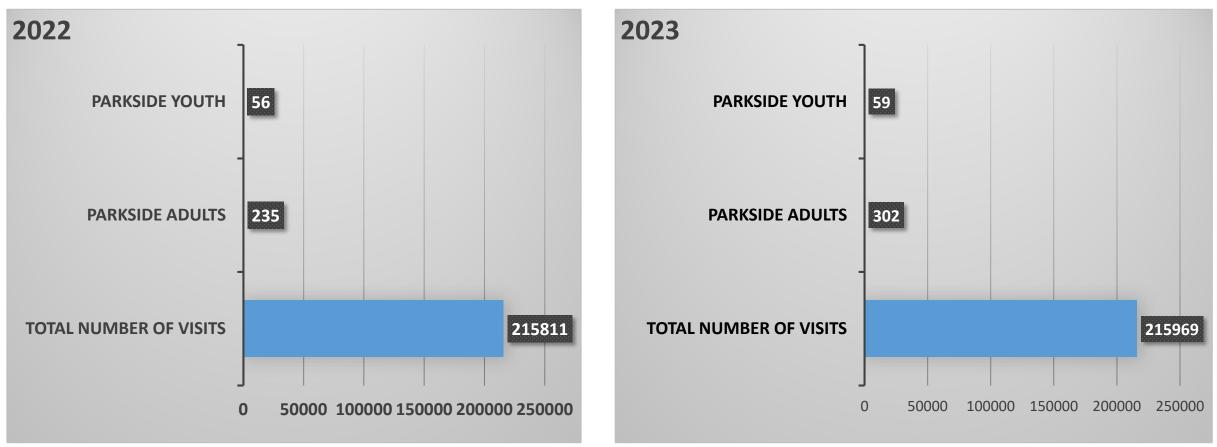


### **Additionally Purchased IVGID Recreation Passes**

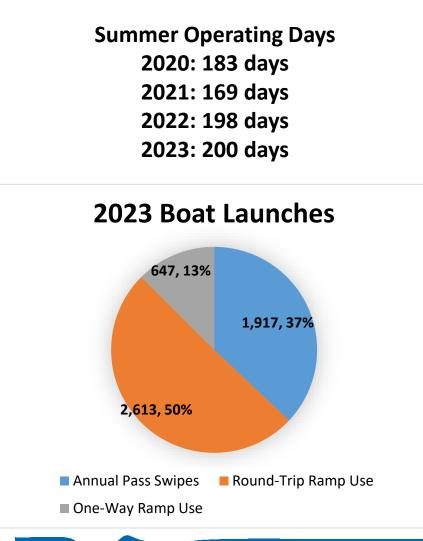


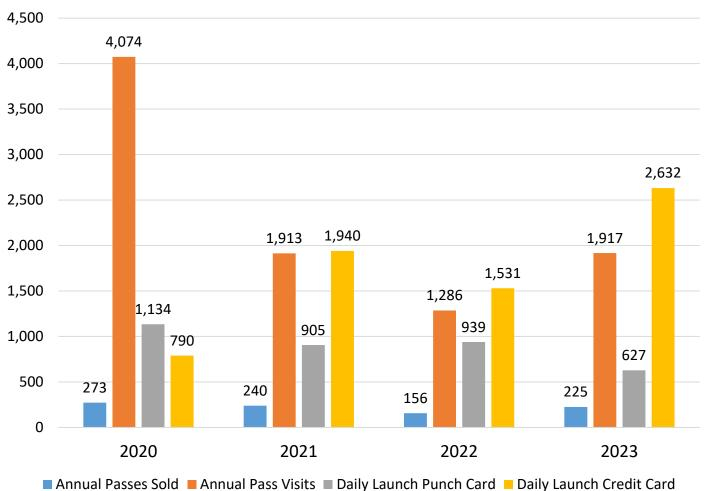


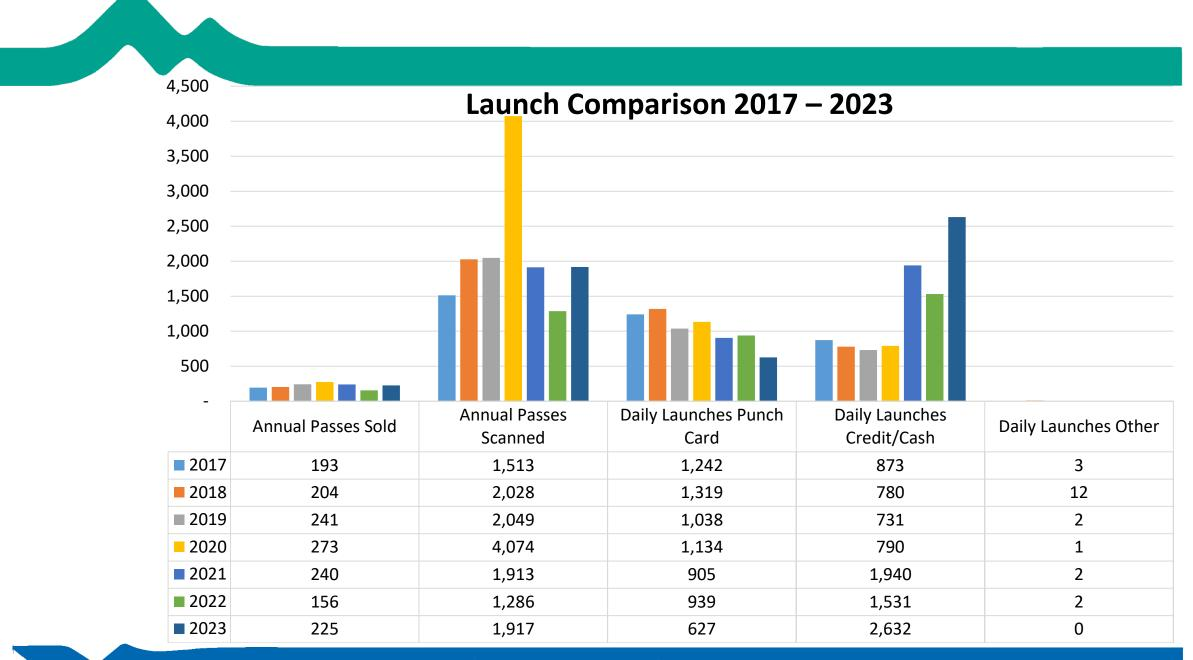
#### Parkside Inn Visits 2022 - 2023



Boat Launch Visits 2020-2023









### **Proposed Beach Operations Improvements**

- Adjust family tree to potentially include grandchildren in the first degree (Ord 7 Revision)
- Full-time year-round Ambassador positions benefitted
- Fine tune onboarding process for Beach Hosts; Higher level training opportunities for Ambassadors
- Stronger compliance with TRPA in reference to kayak and paddleboard locations
- Improved patron communication on issues such as pool closures, lifeguards off duty, fire restriction on red flag days, weather related impacts, etc.



## **2023** Potential Operational Enhancements

- Require a guest list for Group Picnic reservations at the beaches
- Due to the New Zealand Mudsnail invasion in South Lake Tahoe, operations at the boat ramp may need to be adjusted. We will continue to communicate with TRPA and implement any changes necessary to ensure the health of the lake
- Expand on incident report tracking and implement training for newly revised incident reports



# Thank You!!

